
How do I grade a peer review assignment?

Go to Assignments.



Select the **Assignments** tool from the Tool Menu in your site.

Select the peer review assignment to grade.

Assignments

					Viewing	1 - 1 of 1 item	S
				<	< Show 2	00 items	> >
Assignment Title	For	<u>Status</u>	<u>Open</u>	Due	<u>In</u> / <u>New</u>	<u>Scale</u>	Remove?
Peer Review Assignment 1 Edit Duplicate Grade	Entire Site	Closed	Apr 1, 2019 11:55 PM	Apr 7, 2019 1:00 PM	<u>3/0</u>	0-100.00	

Remove Selected

Click the **Grade** link for the assignment you would like to grade.

View overall peer assessment scores.

Peer Review Assignment 1 - Submissions						
Found 4 participant(s). Assign this grade to participants without a grade: Apply Use new Grader to grade submissions Download All Upload All Release Grades						
• Send Feedback to Multiple Studen	ts					
• Select User(s) and Allow Resubmis	sion					
Search	Search		<	Viewing 1 - 4 cShow 200 ite		>
□ Ø <u>Student</u> =	Submitted	<u>Status</u>	Reviewed By	Reviewer Grade	Grade Release	<u>ed</u>
Johnson, Steven (student02)	Apr 7, 2019 12:52 PM	Graded	<u>Martin, Erin</u> Ø <u>Thompson, Mary</u> Ø	95.00 100.00	97.50	
Martin, Erin (student03)	Apr 7, 2019 12:52 PM	Graded	<u>Thompson, Mary</u> Ø J <u>ohnson, Steven</u> Ø	87.00 82.00	84.50	
Smith, Jeremy (student04)		No Submission				
Thompson, Mary (student01)	Apr 7, 2019 12:51 PM	Graded	<u>Martin, Erin</u> Ø Johnson <u>, Steven</u> Ø	85.00 99.00	92.00	
Assignment Details						

The scores provided by peer reviewers will be shown on this page. If more than one review was assigned for each student, the reviewer grade will be an average of all the reviewer scores submitted.

To grade using the legacy grader, make sure the "Use new Grader to grade submissions" checkbox is unchecked.

By default, the grade for the assignment is set to the reviewer grade. You may override this grade if you choose.

Click on the reviewer name to view individual peer review feedback.


Peer Review Assignment 1 - Submissions					
Found 4 participant(s). Assign this grade to participants without a grade: Apply Use new Grader to grade submissions					
Download All Upload All Release Gra	des				
Send Feedback to Multiple Student	ts				
Select User(s) and Allow Resubmise	sion				
Search	Search		<	Viewing 1 - 4 c	
Student =	<u>Submitted</u>	<u>Status</u>	Reviewed By	Reviewer Grade	<u>Grade</u> <u>Released</u>
Johnson, Steven (student02)	Apr 7, 2019 12:52 PM	Graded	<u>Martin, Erin</u> <u>Thompson, Mary</u>	95.00 100.00	97.50
Martin, Erin (student03)	Apr 7, 2019 12:52 PM	Graded	Thompson, Mary C Johnson, Steven C	87.00 82.00	84.50
Smith, Jeremy (student04)		No Submission			
Thompson, Mary (student01)	Apr 7, 2019 12:51 PM	Graded	<u>Martin, Erin</u> Ø J <u>ohnson, Steven</u> Ø	85.00 99.00	92.00
Assignment Details					

Individual reviewer feedback will display.

ASSIGNMENTS			% Link ? H	lelp 🔀
Assignments Add Assignments by Student Grade Report Student View Options Tra	sh Permissions			
Peer Review Assignment 1 - Reviewing: Erin Martin (studen Reviewer: Mary Thompson (student01)	t03)			
		< Previous	Return to List	Next >
Assignment Instructions				
Instructions for the Reviewer				
Please review one of your peer presentations and provide a score out of 100.				
Please assign a peer review grade based on the following:				
 Coverage of material in chapter = 40 pts Use of images = 30 pts Sources cited = 30 pts 				
Fotal = 100 pts possible				
Assignment Submission				
There is no student submitted text.				
Submitted Attachments				
Presentation1.pptx (31 KB; Apr 7, 2019 12:52 pm)				
Grade: 87.00 (max 100.00)				
Reviewer Comments				
No comments				
Reviewer Attachments				
Remove Review				
		< Previous	Return to List	Next >

This is the feedback as entered by the reviewer. Students will be able to see this peer feedback once the grade has been released for the assignment.

Remove review. (Optional)



If a reviewer has provided incorrect or inappropriate feedback, you may click on **Remove Review** to delete the peer feedback and score.

Release grades.

Peer Review Assignment 1 - Submissions						
Found 4 participant(s). Assign this grade to participants without a grade: Apply Use new Grader to grade submissions Download All Upload All						
Send Feedback to Multiple	e Students					
• Select User(s) and Allow Re	esubmission					
Search	Search		<	Viewing 1 - 4 c		
□ Ø <u>Student</u> ≞	Submitted	<u>Status</u>	Reviewed By	Reviewer Grade	Grade Released	
Johnson, Steven (stude	ent02) Apr 7, 2019 12:52 PM	Graded	<u>Martin, Erin</u> <u>Thompson, Mary</u>	95.00 100.00	97.50	
Martin, Erin (student03	Apr 7, 2019 12:52 PM	Graded	<u>Thompson, Mary</u> ⊘ J <u>ohnson, Steven</u> ⊘	87.00 82.00	84.50	
Smith, Jeremy (student	<u>:04)</u>	No Submission				
Thompson, Mary (stud	ent01) Apr 7, 2019 12:51 PM	Graded	<u>Martin, Erin</u> © J <u>ohnson, Steven</u> ©	85.00 99.00	92.00	
Assignment Details						

If you want to make the peer review scores the official grade, you may simply select **Release Grades** and the reviewer scores will be sent to the gradebook.

Or, select a student to enter a score adjustment or instructor comments.

Peer	Peer Review Assignment 1 - Submissions							
	Found 4 participant(s). Assign this grade to participants without a grade: Apply Use new Grader to grade submissions							
	ad All <u>Upload All</u> <u>Release Gra</u>							
Send	l Feedback to Multiple Studen	ts						
Sele	ct User(s) and Allow Resubmis	sion						
Search		Search		<	Viewing 1 - 4 o < Show 200 iter		> >	
0	Student =	<u>Submitted</u>	<u>Status</u>	Reviewed By	Reviewer Grade	<u>Grade</u>	Released	
	J <u>ohnson, Steven (student02)</u>	Apr 7, 2019 12:52 PM	Graded	Martin, Erin Thompson, Mary 📀	95.00 100.00	97.50		
0	<u>Martin, Erin (student03)</u>	Apr 7, 2019 12:52 PM	Graded	Thompson, Mary © Johnson, Steven ©	87.00 82.00	84.50		
	<u>Smith, Jeremy (student04)</u>		No Submission					
	Martin Erin 🙆 85.00							
• Assi	gnment Details							

Click on a student name to go to the detailed view of the student submission.

Adjust score or enter comments.

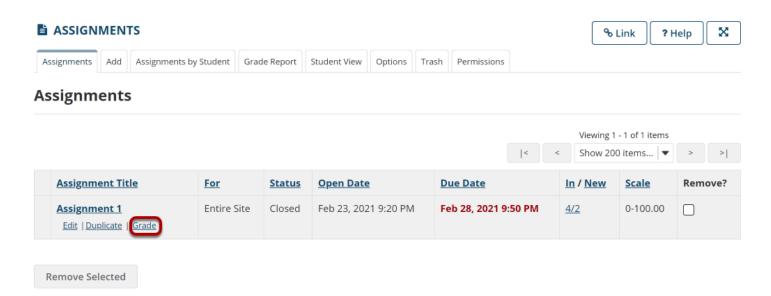
isignments Add Assignments by Student Grade		
	Report Student View Options Trash Permissions	
eer Review Assignment 1 - Re-gra	ding	
nportant Reminder: Please do not grade as:	signments with multiple browser windows or	tabs. Grade assignments and navigate the
stem with only one browser window.		
Navigate Submissions		
< Previous < Previous Ungraded	Return to List	Next Ungraded > Next >
(Changes will be saved)	Recurrico das	(Changes will be saved)
	Navigate between	
	students with submissions only	
tudent Mary Thompson (student)	91)	
abmitted Date Apr 7, 2019 12:51 PM		
tatus Graded		
Assignment Instructions		
ssignment Submission		
here is no student submitted text.		
ubmitted Attachments		
Presentation1.pptx (31 KB; Apr 7, 2019 12:51	pm)	
Grade: 0 92.00 (max 100.00)		
_		
nstructor Summary Comments		
ise the box below to enter additional summary	y comments about this submission.	
? 🖻 Source 📄 🛛 🖄 🖗 📾 🖨	8 [<> >] Q, 13 [厚, 五 [二 二] +: +	· ·· · · ·· · ·· · ·· · · · · · · · ·
B I ∐ S ×, ×' 1± ± ± ≡	a sie e ⊨in t ⊑ ≤ ⊞ ≣	
B I ∐ S ×, ×' 1± ± ± ≡		
B I ∐ S ×, ×' 1± ± ± ≡	a sie e ⊨in t ⊑ ≤ ⊞ ≣	
B I ∐ S ×, ×' 1± ± ± ≡	a sie e ⊨in t ⊑ ≤ ⊞ ≣	
B I ∐ S ×, ×' 1± ± ± ≡	a sie e ⊨in t ⊑ ≤ ⊞ ≣	
B I ∐ S ×, ×' 1± ± ± ≡	a sie e ⊨in t ⊑ ≤ ⊞ ≣	
B I <u>U</u> 6 ×, × [*] <u>⊫</u> <u>≡</u> <u>≡</u>	a sie e ⊨in t ⊑ ≤ ⊞ ≣	
B I <u>U</u> 6 ×, × [*] <u>⊫</u> <u>≡</u> <u>≡</u>	a sie e ⊨in t ⊑ ≤ ⊞ ≣	
B I <u>U</u> 6 ×, × [*] <u>⊫</u> <u>≡</u> <u>≡</u>	a sie e ⊨in t ⊑ ≤ ⊞ ≣	ΘΩ
B I U G X, X B 2 J B	a sie e ⊨in t ⊑ ≤ ⊞ ≣	
B J U 6 × * * E 2 d E Des · Fond · Fot ·	a sie e ⊨in t ⊑ ≤ ⊞ ≣	ΘΩ
B J U G × * E t t t t t t t t t t t t t t t t t t	a sie e ⊨in t ⊑ ≤ ⊞ ≣	ΘΩ
B J U G v, *' E to to to E Days - Prot - Port - statements to Return with Grade to attachments vet Add Ritachments	a sie e ⊨in t ⊑ ≤ ⊞ ≣	ΘΩ
B J U C v, ** E E E E E E E E E E E E E E E E E E	a sie e ⊨in t ⊑ ≤ ⊞ ≣	ΘΩ
B J U 6 x, x'' E E E Zayas + Parent + Parent +	- K (= 0 R R Ω ≤ G = ∃ tee - <u>A</u> - O − X G	Ω Wate 6. Genetities (arth HTML) 01000000
B J U G s, s, s' E E E E E E Spec - Pomut - Port - Utechments to Return with Grade a distributions yet Add Assimutes JAttew Resultmission	a sie e ⊨in t ⊑ ≤ ⊞ ≣	Ω Wate 6. Genetities (arth HTML) 01000000
B J U G s, s, s' E E E E E E Spec - Pomut - Port - Utechments to Return with Grade a distributions yet Add Assimutes JAttew Resultmission	- K (= 0 R R Ω ≤ G = ∃ tee - <u>A</u> - O − X G	Ω Wate 6. Genetities (arth HTML) 01000000
B J U 6 × × E E E Data F Part + Part + E	•1 € (= − P R T 1 2 ≤ ≤ m = ten - A • 0 - 20 M T Release to Student Preview Cancel ON	Ω Week 6, Classifier (arth HTML) 9100000 regets
B J U 6 × × K <td>et faileair to State Return to Ltd.</td> <td>Whete & Characters (selfs HTML) 0 H000000 regres Next Ungraded> Next ></td>	et faileair to State Return to Ltd.	Whete & Characters (selfs HTML) 0 H000000 regres Next Ungraded> Next >
B J U 6 × × E E E Data F Part + Part + E	•1 € (= − P R T 1 2 ≤ ≤ m = ten - A • 0 - 20 M T Release to Student Preview Cancel ON	Ω Week 6, Classifier (arth HTML) 9100000 regets

On the re-grading screen, you may:

- 1. Enter a score adjustment in the **Grade** field.
- 2. Add instructor comments using the <u>Rich Text Editor</u>.
- 3. Attach a file with additional feedback.
- 4. Save and Release to Student to send the score to the gradebook.

Use new Grader to grade submissions.

Select the peer review assignment to grade.



Click the **Grade** link for the assignment you would like to grade.

Select a student to enter a score adjustment or instructor comments..

Assignment 1 - Submissions						
Found 184 participant(s). Assign this grade to participar Apply Use new Grader t	nts without a grade: o grade submissions					
Download All Upload All Release Grades						
Send Feedback to Multiple Students						
• Set Resubmission Options for Multiple St	udents					
View Entire Site Search Search	▼		<	Viewing 1 - 184 of 1 < Show 200 items		> >
🗌 🖉 <u>Student</u> 🛓	Submitted Date	<u>Status</u>	Reviewed By	Reviewer Grade	<u>Grade</u>	<u>Released</u>
demostudent01 (demostudent01)	Feb 23, 2021 9:23 PM	Graded	demostudent04 demostudent03	97.00	97.00	

Click on a student name to go to the detailed view of the student submission.

Adjust score or enter comments.

			% Link ? Help 🔀
SMPL202 Spring 2021 Assignment 1	•:	Graded 2 / 184	Return to List Gemostudent01
Feedback' at the bot	tom of the submission,	dback. To add more feedback, click 'Add . then click 'Done' when you're finished. lick one of the save buttons in the	demostudent01 2/23/2021 @ 21:23 Submitted Text
Answer 2 Feedback Text		3	
		4	Private Notes Allow Resubmission Save Save and Release to Student Cancel

On the re-grading screen, you may:

- 1. Enter a score adjustment in the **Grade** field.
- 2. Adjust current feedback by selecting the **Feedback Text** button. The <u>Rich Text Editor</u> textbox will appear in an additional pop-up.
- 3. Add instructor comments by selecting the **Feedback Comment** button. The <u>Rich Text Editor</u> textbox will appear in an additional pop-up.
- 4. Add private comments that only other instructors will see by selecting the **Private Notes** button. The <u>Rich Text Editor</u> textbox will appear in an additional pop-up.
- 5. Save and Release to Student to send the score to the gradebook.